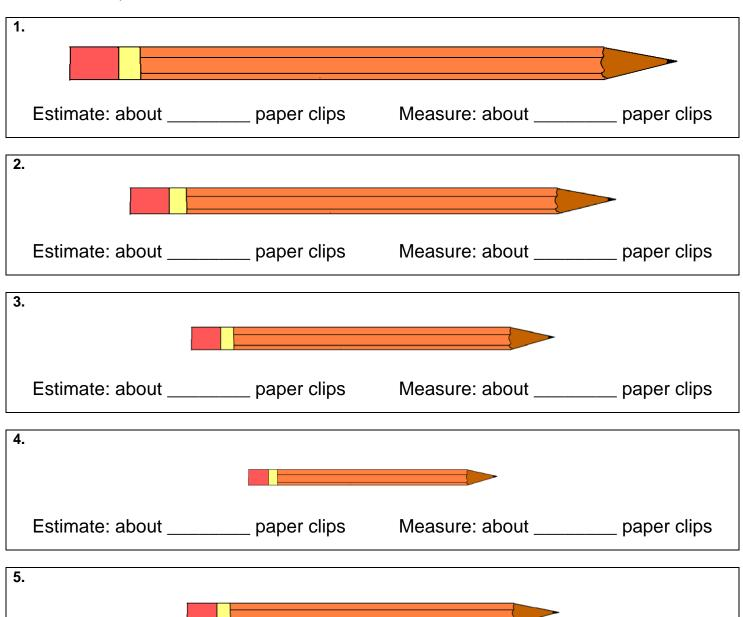
| Mana | Data | D 4 |
|------|------|--------|
| Name | Date | Page 1 |

Measurement Skill 1- 25A

Nonstandard Units: Measuring with a .



Directions: First, estimate how many paper clips long each pencil is. Then, use a paper clip to measure each pencil.



Estimate: about _____ paper clips Measure: about _____ paper clips

Date _____

Page 2

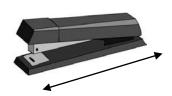
Measurement Skill 1- 25A

Nonstandard Units: Measuring with a



Directions: Use real objects. First, estimate how many paper clips long each object is. Then, use a paper clip to measure each object.


6.



Estimate: about _____ paper clips

Measure: about _____ paper clips

7.



Estimate: about _____ paper clips

Measure: about _____ paper clips

8.



Estimate: about _____ paper clips

Measure: about _____ paper clips

9.



Estimate: about _____ paper clips

Measure: about _____ paper clips

10.



Estimate: about _____ paper clips

Measure: about _____ paper clips

11.



Estimate: about _____ paper clips

Measure: about _____ paper clips

Answer Key Skill 1- 25A

These measurements are with a standard size metal paper clip. The plastic coated paper clips won't come out to an even number. Also, variations in computers and printers may cause varied results.

Pg 1

1. Measure: about 5 paper clips

3. Measure: about 3 paper clips

5. Measure: about 3 paper clips

2. Measure: about 4 paper clips

4. Measure: about 2 paper clips

Copyright © freemathprogram.com All rights reserved.